


Our students, staff, alumni and the communities we serve have made this possible. In submitting last year's report about our successes, we communicated our hope that we would be able to offer a similar report of accomplishments, improvements





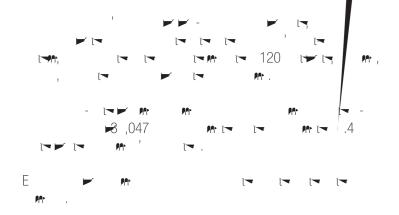




#### Letter from the Board Chair and the Presiden



### Institutional Overvi w



1307.00 653 (6) Er \*\*\*

140.

\*\*\*\*

. 0 0E .5 / 1111 306 42. \*\* 0 0 1 307.00 675.320 2. 20137 r= r=

Er= 6

r=6

r=6

r=6


r=6

r=6

r=6

#### Planning and Operational Context

# Regional Economy, Labour Force, Skills Shortages & Changing Demographics




• housing starts in April 2009 in

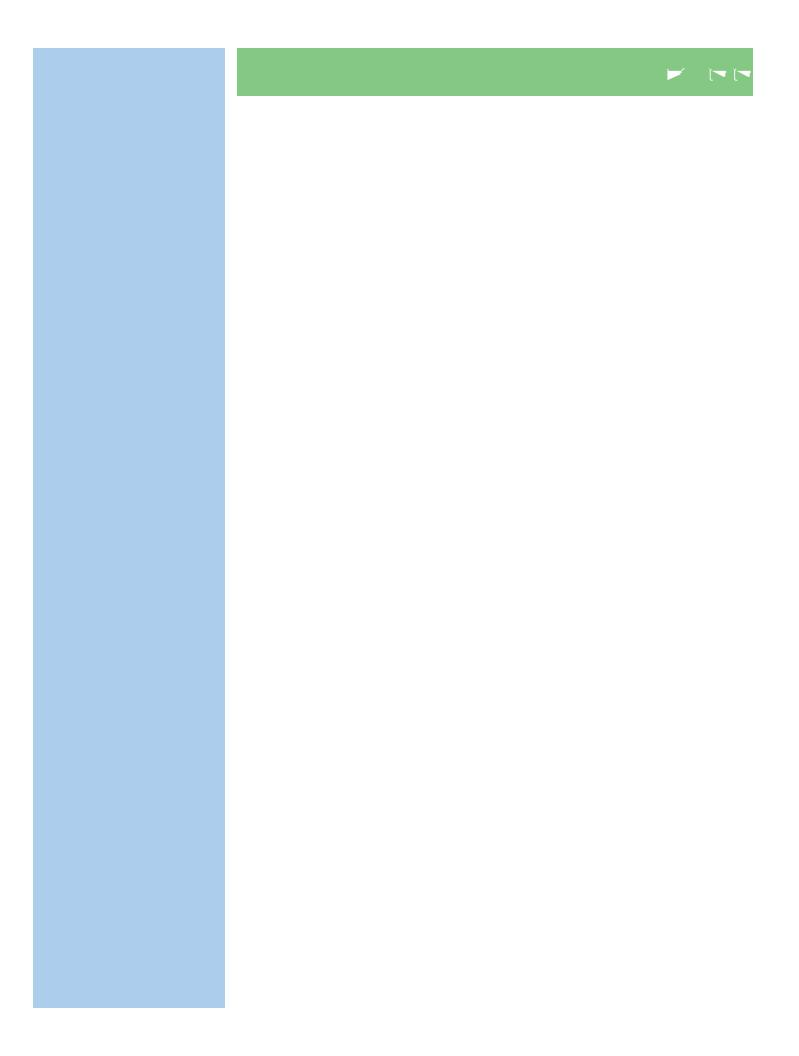
### Planning and Operational Context

• According to the BC Government's Major Projects Inventory, there



.



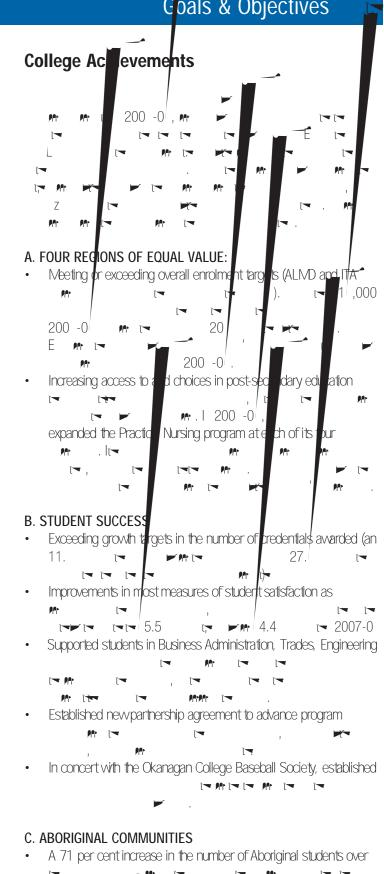


## Okanagan College Goals & Objectives





# Okanagan College Goals & Objectives



A 71 per cent increase in the number of Aboriginal students over
 Image: Im

# Okanagan College Goals & Objectives

#### FTE Performance

















Contact Hour Activity Report